

COLONOSCOPY INSTRUCTIONS (MOVIPREP – Procedure after 11 AM)

Arrive for your colonoscopy	minutes prior to your scheduled procedure time.	
You are scheduled on	at	Arrive at
Facility	Doctor	
If you have questions, please call us	toll free at 1-855-ILL-GAST	ro (1-855-455-4278).
**If you take anti-coagulants/blood Brilinta, etc.) or Insulin , please notif	•	oumadin, Plavix, Pradaxa, Xarelto, Eliquis, Effient, ys prior to your procedure.
**Please inform us if you weigh greavalves, a pacemaker or defibrillator		dney disease, congestive heart failure, artificial heart scites.
** Please discontinue iron or fiber s colonoscopy.	upplements, seeds, nuts,	popcorn, and raw vegetables one week before your
**Insulin and other diabetic medicainstructions.	ntions should be reviewed	with the prescribing doctor and taken according to their
	GARDING WHEN YOU NEED	ERY IMPORTANT THAT YOU REFER TO <i>THESE</i> PREP TO STOP EATING AND DRINKING. DO NOT FOLLOW THE T IS ON THE PREP PACKAGE.

THE DAY BEFORE YOUR COLONOSCOPY: The day before your colonoscopy is when you will start your preparation. The colon needs to be as clean of stool as possible. If this cannot be achieved, the test may be incomplete and abnormalities may be missed.

1. DRINK ONLY CLEAR LIQUIDS All DAY (No solid food):

It is important to prepare your body with plenty of clear liquids before the prep. The explanation of a clear liquid diet is anything you can see through if held up to a light.

APPROVED CLEAR LIQUIDS LISTED BELOW:

- Water, Black Coffee or Black Tea (no cream or artificial cream)
- Strained fruit juices WITHOUT pulp (for example: apple, white grape)
- Clear Broth or Bouillon (for example: chicken or beef or vegetable broth)
- Carbonated or noncarbonated CLEAR soft drinks (for example: Sprite, ginger ale)
- Gatorade, Kool aid or lemonade with no pulp (NO RED OR PURPLE)
- Plain Jell-O (without fruit or toppings) (NO RED OR PURPLE)
- Popsicles (NO RED OR PURPLE)
- NO DAIRY PRODUCTS
- NO ALCOHOLIC BEVERAGES

Rev 2.0 8/1/23 Page 1

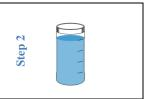


TAKING THE PREP: FIRST DOSE OF MOVIPREP

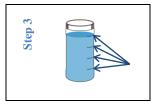


STARTING BETWEEN 4-6PM

Step 1: Mix one Pouch A and one Pouch B into MOVIPREP disposable container.




Step 2: Fill with water to the top line of the container, mix to dissolve. **Be sure to dilute the MOVIPREP liquid as shown at the left before drinking**. Mix solution ahead of time and refrigerate to improve the taste.



Step 3: The MOVIPREP container is divided into four sections by marks. Every **15** minutes drink the solution down to the next mark (approximately 8 ounces).

- You may prefer to drink the liquid through a straw.



Step 4: You must drink at least 16 ounces of water/clear liquid over the next hour.

TAKING THE PREP: SECOND DOSE OF MOVIPREP

<u>STARTING between 4-5AM the day of the procedure</u>: REPEAT STEPS 1 THROUGH 4, drinking the entire prep solution and at least one extra 16 ounce glass of water/clear liquid to follow. You must finish drinking all liquids at least 2 hours before the procedure time.

- Bowel movements usually start within 1 or 2 hours after you begin drinking and usually continue for 1 or 2 hours after you finish.
- It is normal to feel full and somewhat bloated while you are drinking the prep. If you become nauseated, slow your pace of drinking.
- If you find you cannot tolerate the prep, then please call our answering service to discuss with the doctor on call. (1-855-ILL-GASTro/1-855-455-4278)

Rev 2.0 8/1/23 Page 2



THE DAY OF THE PROCEDURE:

In the morning, you should use inhalers, and take heart, blood pressure, seizure, anti-anxiety, and respiratory medications with a sip of water, enough to swallow them (no blood thinners or oral diabetic medications). You should wake up early and take these at least 3 hours before your test, even if you are having an EGD with your colonoscopy.

On the morning of the procedure you may pass some cloudy or dark liquid stool. This is common and not something to be concerned about. If you drank the prep until your stool was clear the day before, your prep is probably fine.

Female patients of childbearing age will be required to provide a urine specimen for a pregnancy test prior to anesthesia the day of the procedure. Please avoid urinating prior to arrival the day of your procedure to prevent delay or possible cancellation.

TRANSPORTATION HOME:

Because of the medications you will be given during the procedure, you will need someone to drive you to the facility and then drive you home. You will not be able to use a taxi or bus. The test may be cancelled if you do not have a driver. There will be no exceptions. After the procedure, you may resume driving the next day unless your doctor instructs you differently. If you have any questions, please call our office at 1-855-ILL-GASTro/1-855-455-4278.

Rev 2.0 8/1/23 Page 3